Name : Decimal Diagram Problems

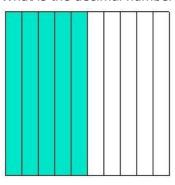
Chapter: Fractions, Decimals and Rational

Numbers


Grade: SSC Grade VII

License: Non Commercial Use

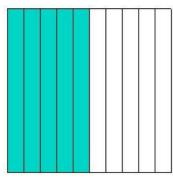
1. What is the decimal number represented by the shaded region?



- (i) 0.7 (ii) 0.5 (iii) 0.4 (iv) 0.6 (v) 0.3
- 2. What is the decimal number represented by the shaded region?

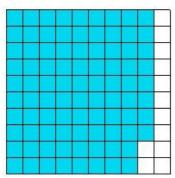


- (i) 0.11 (ii) 0.41 (iii) 0.31 (iv) 0.21 (v) 0.51
- 3. What is the decimal number represented by the shaded region?



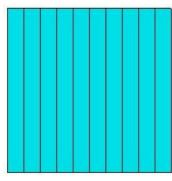
(i) 0.7 (ii) 0.3 (iii) 0.4 (iv) 0.6 (v) 0.5

4. What is the decimal number represented by the shaded region?




(i) 1.08 (ii) 0.98 (iii) 0.88 (iv) 0.68 (v) 0.78

5. What is the decimal number represented by the shaded region?



(i) 1.1 (ii) 1.2 (iii) 1 (iv) 0.8 (v) 0.9

6. What is the decimal number represented by the shaded region?



(i) 0.81 (ii) 0.71 (iii) 0.91 (iv) 1.01 (v) 1.11

Assignment Key						
1) (ii)	2) (iii)	3) (v)	4) (iii)	5) (iii)	6) (iii)	

Copyright © Small Systems Computing Pvt. Ltd.